The Induction of Allergenspecific Antibodies in Allergy and Oral Tolerance


Sarita Patil, MD, FAAAAI



Massachusetts General Hospital

Harvard Medical School

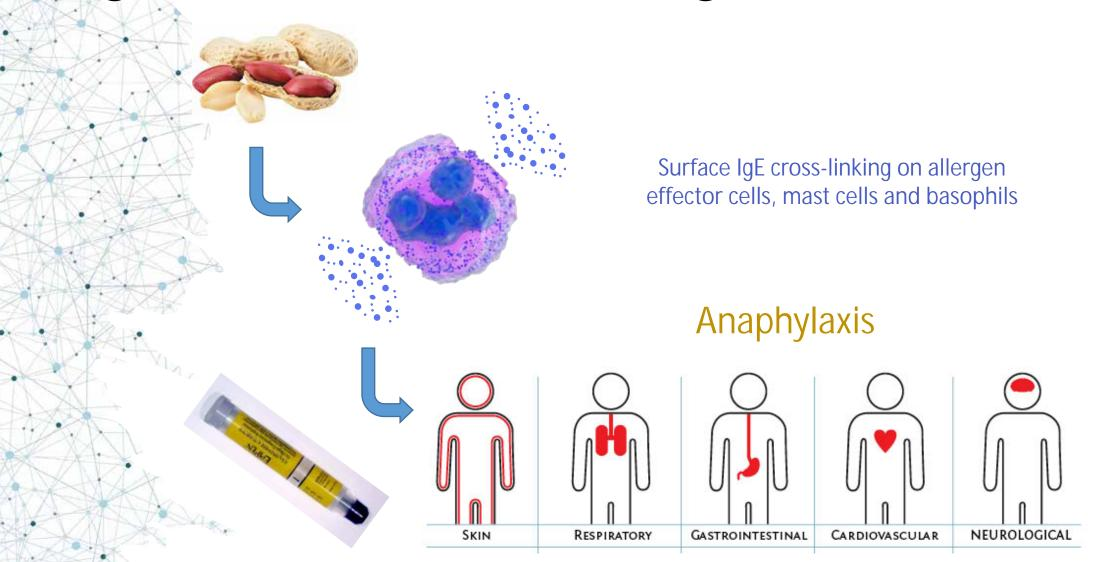








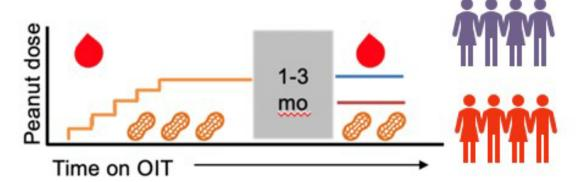
IgE-mediated food allergies



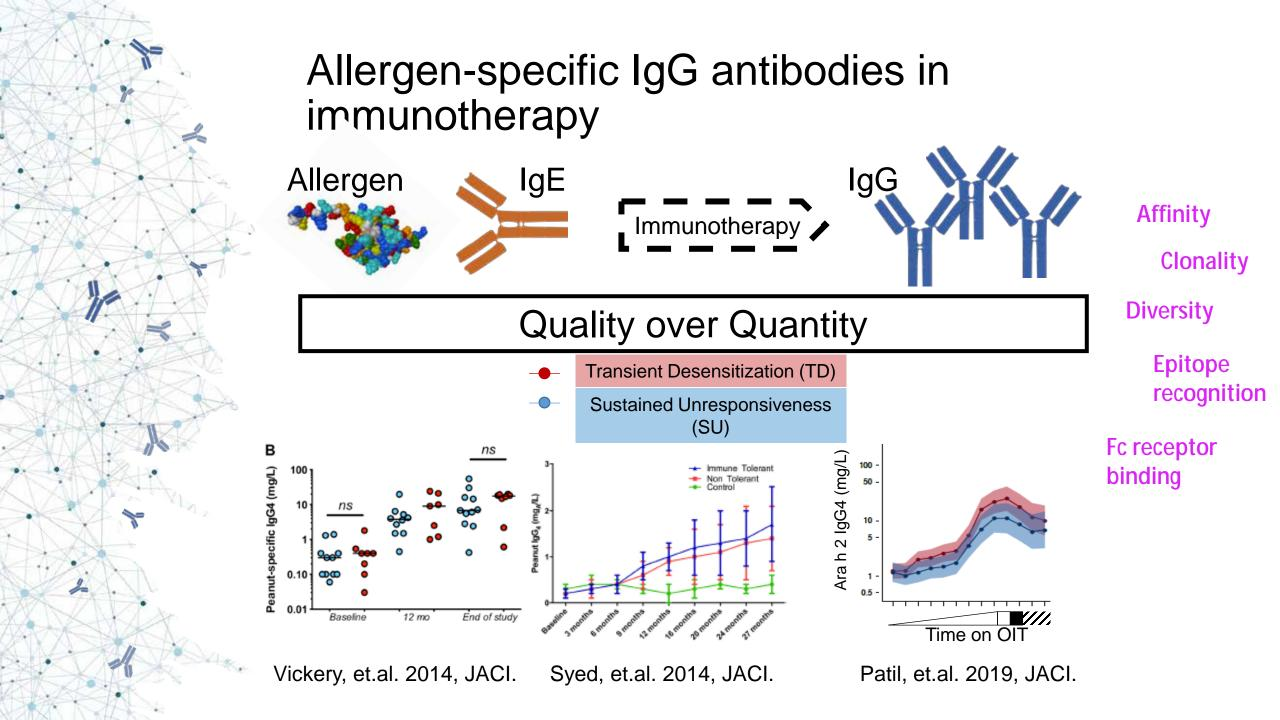
Peanut Oral Immunotherapy (OIT)



Golden peanut flour, medium roast

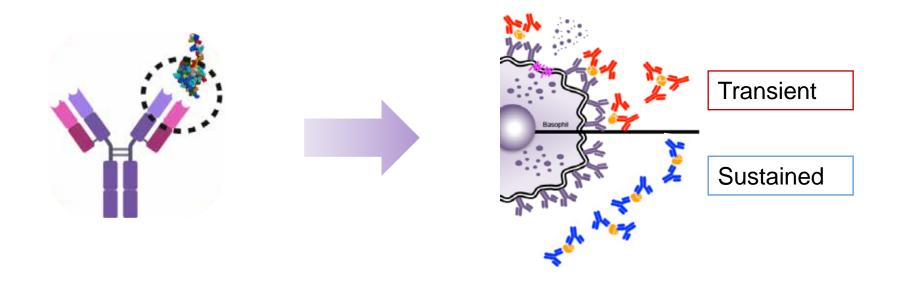


- Increasing doses of peanut, daily ingestion
 - Modified rush
 - Build-up
 - Maintenance dosing
- FDA approval of first commercial product
- Problem: Adverse events, anaphylaxis, sustained efficacy





What characteristics of OIT-induced antibodies drive durability of clinical response to OIT?

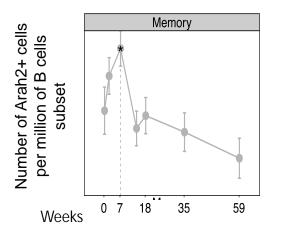


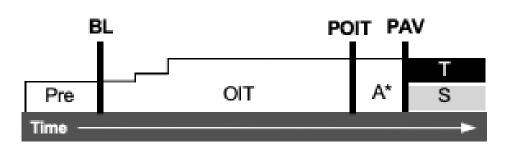
Structural characterization of the antibody binding interaction with antigen

Functional ability to suppress allergic effector cell activation related to clinical efficacy of OIT

Durability of OIT response

Study	Sustained	Transient
Pediatric	5	5
Adult	5	3

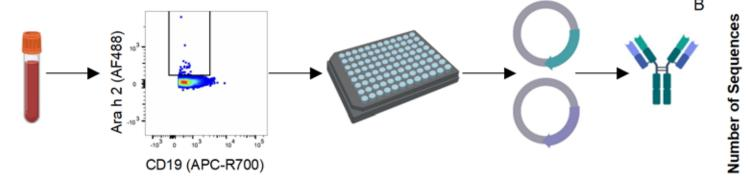




1500

1000

500




Patil, et.al. 2015, JACI.

LaHood*, Min *...Patil, J Clin Investigation, 2023.

79 mAbs

Sequential Ara h 2 epitopes of OIT-induced mAB



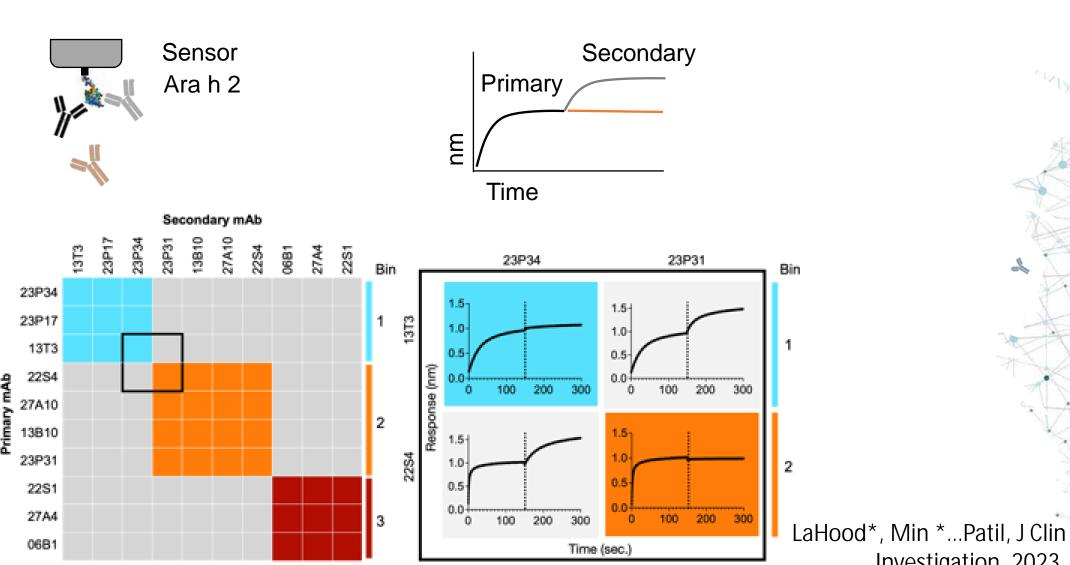
Sequential epitopes (by frequency)

DPYSPOHS
KRELRNLPQQ
QGRQQEQQF
DRRCQSQLER

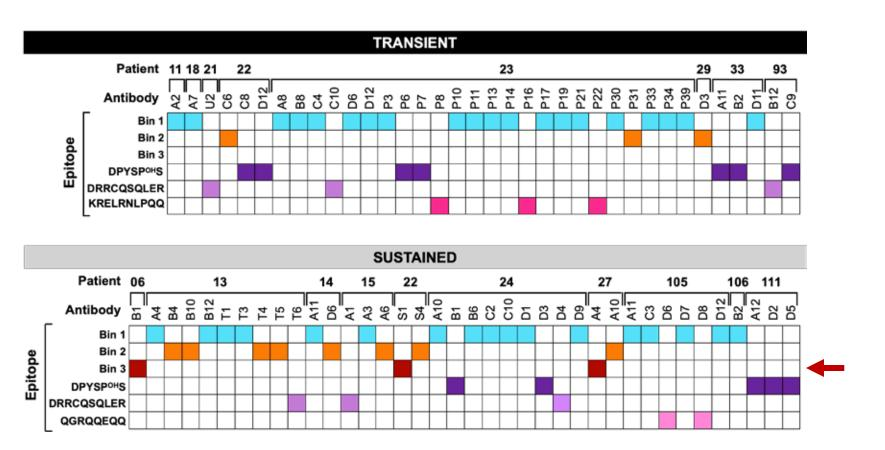
LaHood*, Min *...Patil, JCI, 2023.

Epitope binning identifies 3 confirmational epitopes

Investigation, 2023.

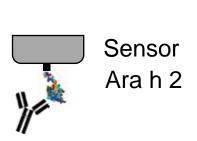


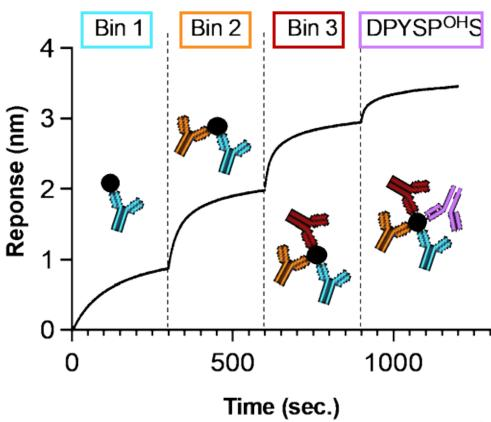
Epitope-specificity in sustained and transient responses to OIT



LaHood*, Min *...Patil, J Clin Investigation, 2023.

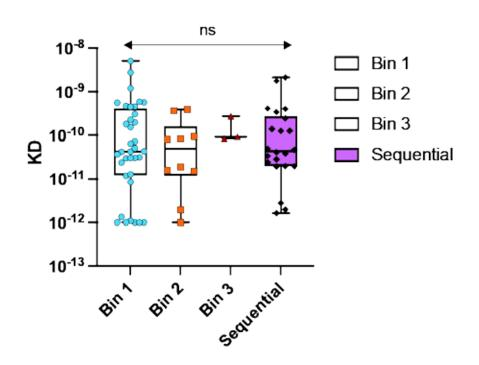
3 conformational epitopes do not overlap with immunodominant sequential epitope

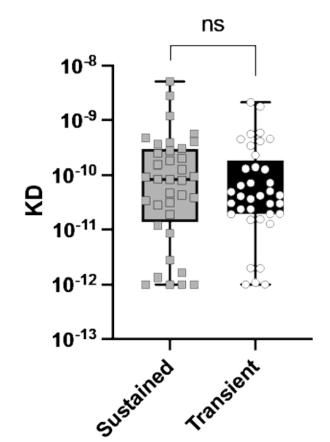




LaHood*, Min *...Patil, J Clin Investigation, 2023.

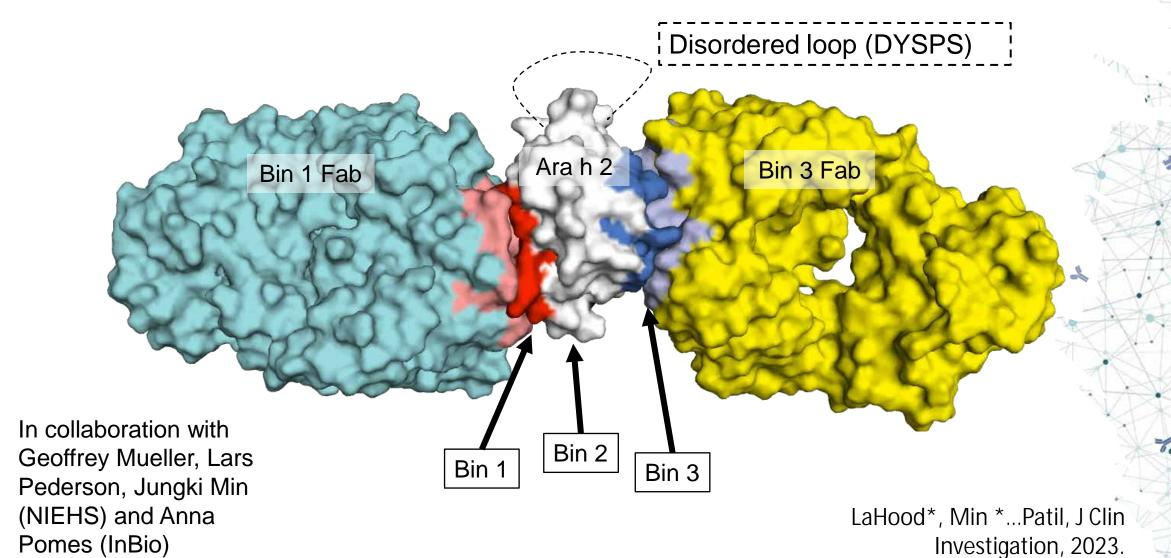
Affinity to Ara h 2 does not correlate with durable efficacy of OIT





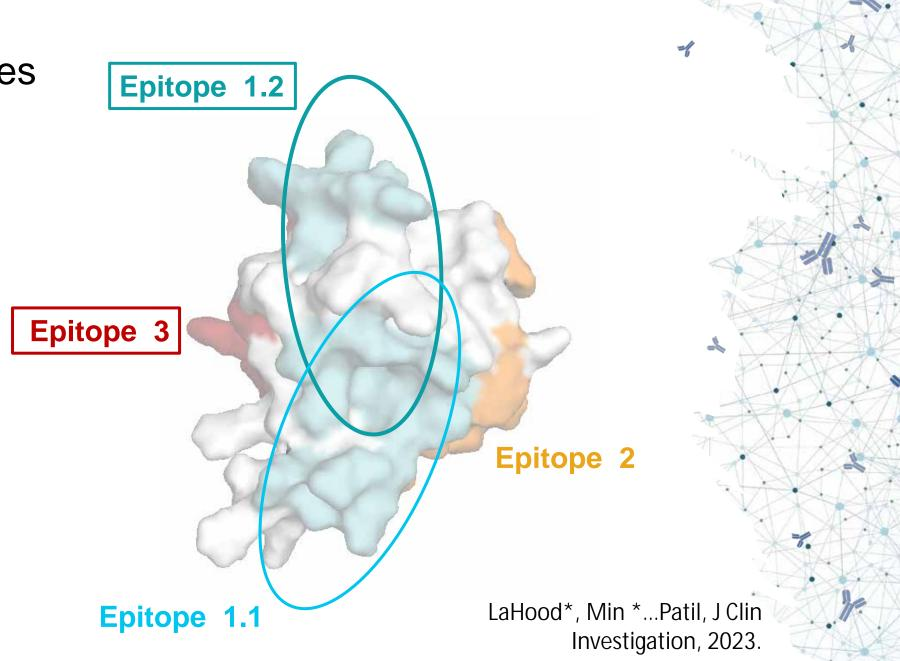
LaHood*, Min *...Patil, J Clin Investigation, 2023.

Defining Bins 1 and 3 using X-ray crystallography

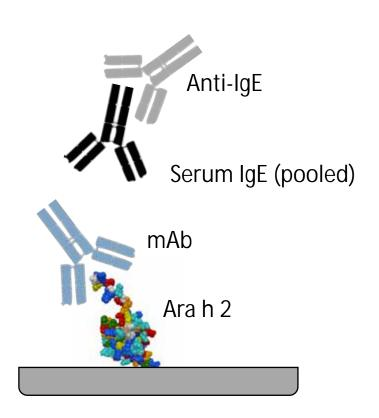


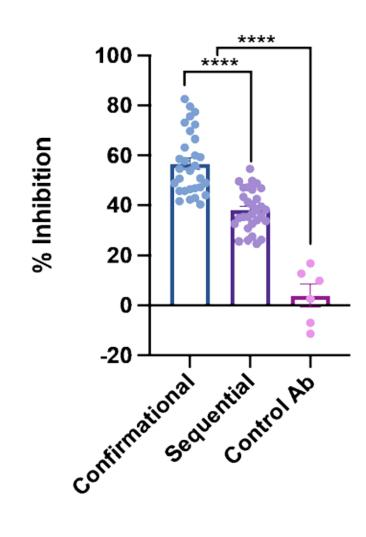
Conformational antibody epitopes of Ara h 2

Epitopes associated with sustained responses



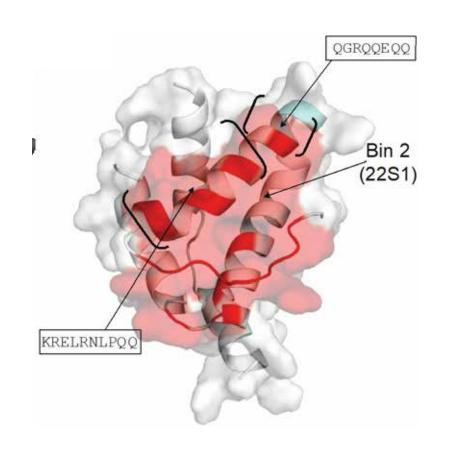
Functional inhibition of IgE binding

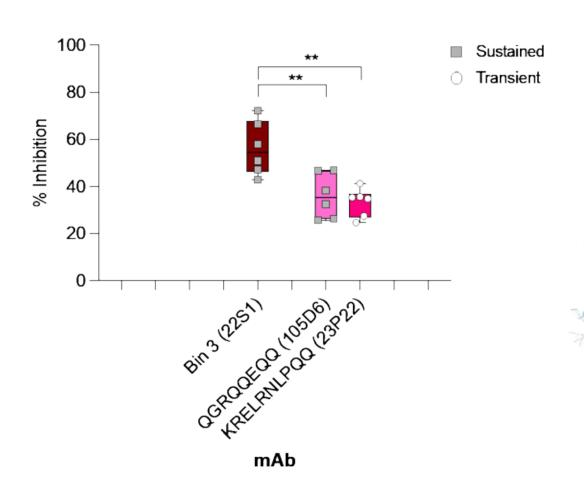




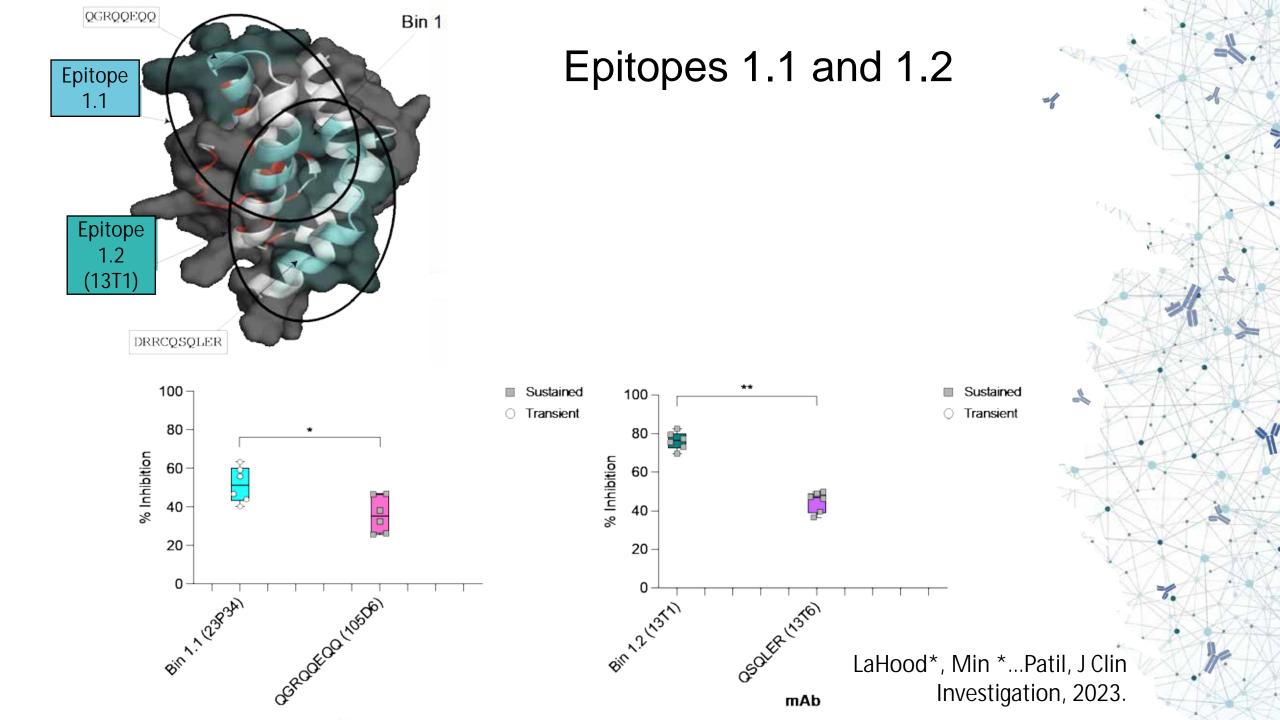


Functional inhibition of IgE binding

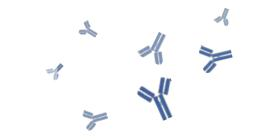


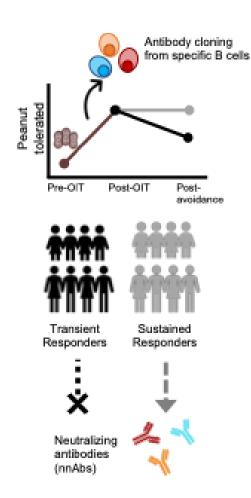


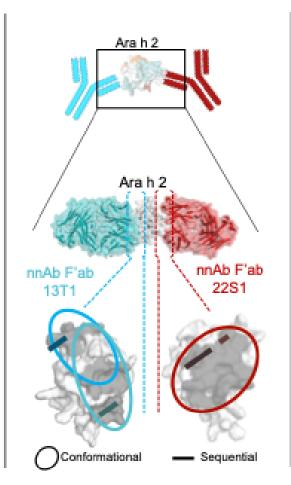
LaHood*, Min *...Patil, J Clin Investigation, 2023.

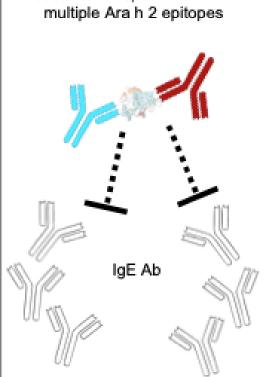


Neutralizing antibodies in durability of clinical tolerance after OIT



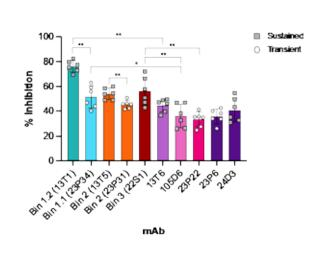






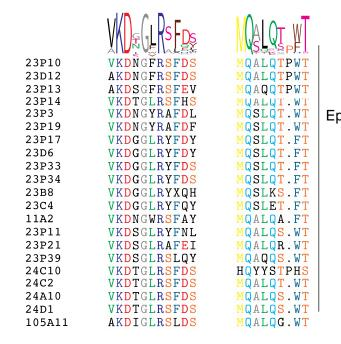
Neutralizing antibodies from

sustained responders block



LaHood*, Min *...Patil, J Clin Investigation, 2023.

Convergent antibodies and public repertoires



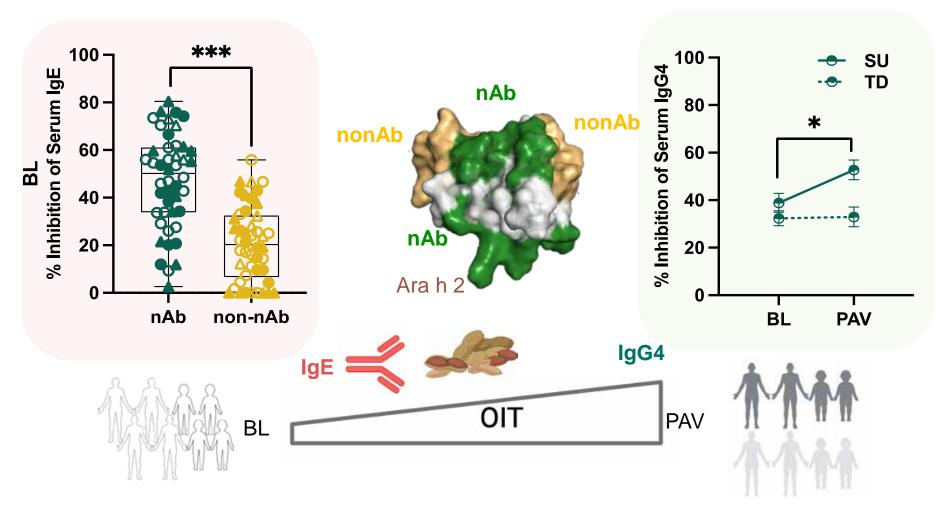
Epitope 1.1

X Asp, Glu
X Arg, Lys, His
X Phe, Tyr, Trp
Ala, Gly
Cys, Met
Ser, Thr
Assn, Gln
Leu, Val, Ile
Pro

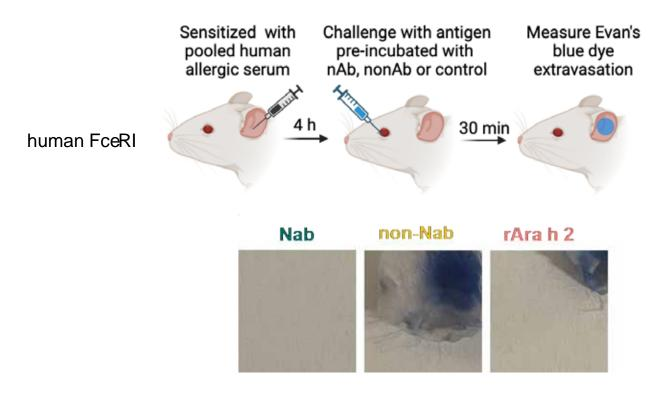
LaHood*, Min *...Patil, J Clin Investigation, 2023.

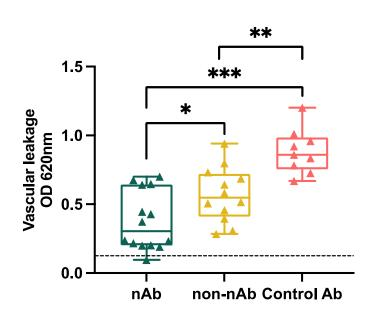




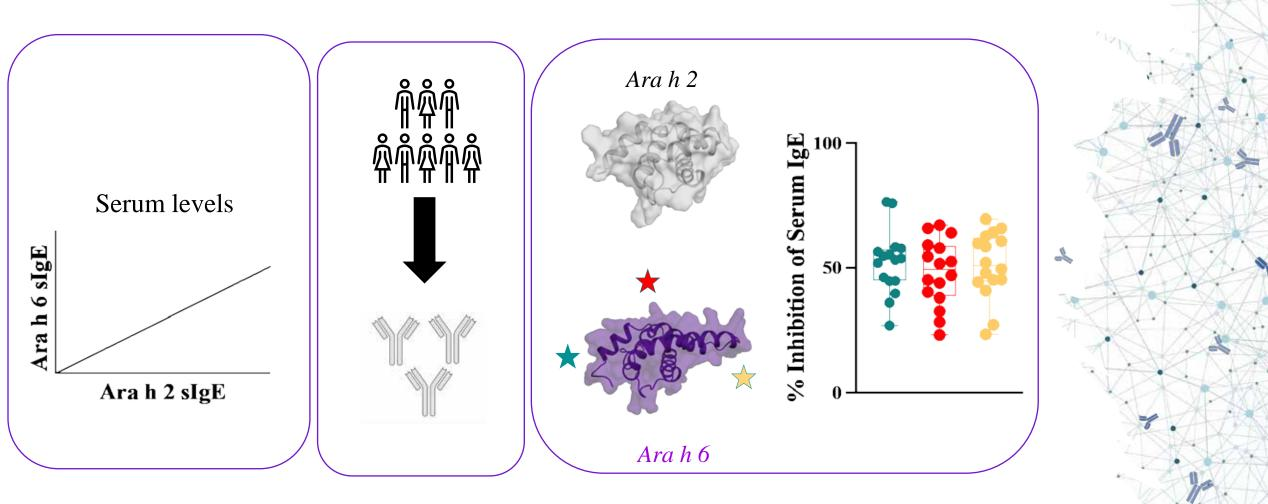


nAbs inhibit murine IgE in murine model of passive cutaneous anaphylaxis more than non-nAbs





Epitope-specific cross-reactivity of 2S albumin specific IgE



Marini-Rapoport, et. al., in preparation.

Allergen-specific antibodies in peanut allergy

- Neutralizing IgG4 induced in OIT underlie sustained clinical tolerance
 - Epitope-specific allergen-specific antibodies to immunodominant allergen Ara h 2
 - Neutralization defined as the ability to block multiple IgE epitopes
 - Polyclonal serum identifies these antibodies to be increased during OIT only in those with sustained responses to OIT
- Cross-reactivity of 2S albumins
 - Ara h 2 is immunodominant over Ara h 6, with a larger number of epitopes
 - Affinity is higher to Ara h 2 due to the rigidity of epitope-paratope interactions
- 2S albumin recognition occurs similarly across many patients due to convergent evolution
 - Suggests this is a fundamental property of the human antibody repertoire.

Structural-functional molecular determinants of allergenicity

Epitopes

- Localization
- Cross-reactivity

Paratopes

- Public antibodies
- Evolution of allergenic recognition

Functionality

- Allergic activation
- Neutralization

Acknowledgements













Dr. Nicole LaHood

Dr. Tarun Keswani

Dr. Bijoya Karmakar

Lena Andrieux

Kwasi Amoako

Jerry Zhou

Jane Shim

Orlee Marini-Rappaport

Choiwing Yeung

Huong Tang

Johanna Steinbrecher

Mueller and Pedersen Labs (NIEHS)

Dr. Jungki Min


Hazebrouk Lab (INRA)

Dr. Herve Bernard

Anna Pomes (InBio)

Shreffler Lab (MGH)

Love Lab (MIT)















Thank you!